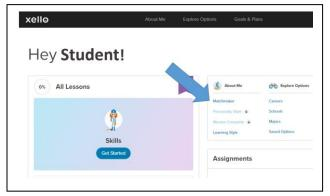
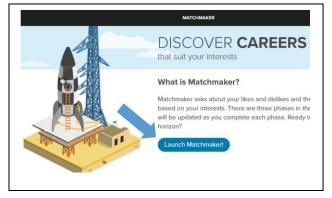
Xello Matchmaker Directions

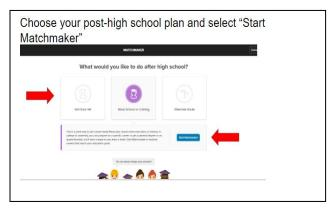
- STEP 1: Launch XELLO: <u>https://login.xello.world/</u>
- STEP 2: Enter Username & Password (see parent letter)
- STEP 3: Select (Matchmaker) GET STARTED



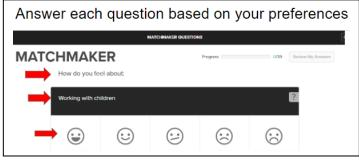
STEP 4: Select LAUNCH MATCHMAKER



STEP 5: Select "START Matchmaker"



STEP 6: Answer ALL 39 Questions using either Like or Dislike, try to avoid Not Sure



YOUR RESULTS

Make note of your top two Career Clusters using the grid below. Reference your results while you choose elective courses aligned to your interests.

